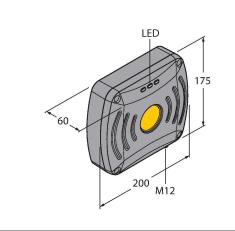


TN902/915-Q175L200-H1147 UHF Read/Write Device



Technical data

Туре	TN902/915-Q175L200-H1147		
ID	7030668		
Electrical data			
Operating voltage	1224 VDC		
DC rated operational current	≤ 1000 mA		
Data transfer	Alternating electromagnetic field		
Technology	UHF RFID		
Region (UHF)	Brazil (902907.5 + 915928 MHz)		
Radio communication and protocol stan- dards	ISO 18000-63 EPCglobal Gen 2		
Dutput power	1 W (ERP), adjustable		
Antenna polarization	RHCP		
Antenna HPBW	90°		
Dutput function	4-wire, Read/Write		
lechanical data			
Nounting conditions	Non-flush		
mbient temperature	-20+50 °C		
Design	Rectangular		
Dimensions	200 x 175 x 60 mm		
lousing material	Aluminium, AL, Silver		
Active area material	Plastic, ABS, black		
/ibration resistance	55 Hz (1 mm)		
Shock resistance	30 g (11 ms)		
Protection class	IP67		
Electrical connection	M12 × 1		
Power-on indication	LED, Green/Yellow/Red		
Diagnostic display	differently adjustable		
Packaging unit	1		



Features

Rectangular, height 60 mm

Active face in front

Plastic, ABS

Device only suitable for operation in Brazil (BRA) at 915...928 MHz

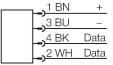
.../S2503 Connectors

1 RD	+
_3 BK	_
4 WH	Data
_2 BU	Data

../S2500 Connectors

 1 BN	+
3 BU	-
4 WH	Data
2 BK	Data

.../S2501 Connectors



Functional principle

The UHF read/write heads form a transmission zone, the size of which may vary depending on the combination of read/write head and tag used.

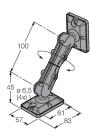


The read/write distances only represent standard values measured under laboratory conditions, free from any influences caused by surrounding materials.

Attainable distances may vary due to component tolerances, mounting conditions, ambient conditions and material qualities, especially when mounted in metal. Testing of the application under real operating conditions is therefore essential, especially with on-the-fly reading and writing! Due to the higher energy needs of the transponder for a write operation, the range is reduced to approximately 40–60 % of the reading range.

Accessories

RH-Q240L280/Q280L640



7030296 Arm bracket for UHF RFID read/write heads TNxxx-Q175L200-H1147, TNxxx-Q240L280-H1147 and TNxxx-Q280L640-H1147

Accessories

		-		
Dimension drawing		Туре	ID	
M12 x 1 e 15 - 2 14 + 11.5 - 42	e 15 27 14 M12 x 1 + 18.2 + 49.5 +	RK4.5T-2-RS4.5T/S2500	6699200	BL ident cable, M12 female connector, straight to M12 male connector, straight, cable length: 2 m, jacket material: PUR, yellow; other cable lengths and qualities available, see www.turck.com
M12 x 1 2 14 • 15 52,3 • 52,3	2 14 MI2x1	RSCV-RKCV5500-2M/S2500	6633193	Cable for RFID applications in the food industry, M12 connector, straight to M12 female connector, straight, cable length: 2 m, jacket material: PPEDEM, white; other cable lengths and qualities available, see www.turck.com